

THE COMPREHENSIVE GLOBAL REPORT DAYTON REGION



Global Connections in the Dayton, Ohio Region, USA



Dear Reader

On behalf of the Dayton Council on World Affairs (DCOWA) and its partners, we are proud to present the Comprehensive Global Report, Dayton Region. The first report of its kind in the Dayton region, the report provides a comprehensive, updated account of the relationship between five counties of the Dayton Region and the world.

This report reminds regional citizens of the impact that the world has on our community and how we interact. From educational exchanges to economic impacts of area businesses and our Sister City relationships, this reports reminds us that we are all connected. Area businesses, educational institutions, local governments and our community, can learn from this report how to duplicate or expand the efforts found within these pages.

This report is the culmination of years of vision and months of research and effort. Past DCOWA Presidents provided the spark and the persistence to see this project come to life. Many thanks to those who supported the effort, including Montgomery County, Business First! For a Greater Dayton Region, Greater Dayton Foreign Trade Zone, Dayton Development Coalition and the other sponsors on the Thank You page (see back of the report). A special thanks to members of the Global Dayton Task Force (see back of the report), who organized and shepherded the project to completion. Thanks also to the Project Team of Columbus Council on World Affairs, Ibel Agency and Zwickl Consulting, LLC, for their work on data collection, analysis and design.

This report is a snapshot, so it's not the last word, but only the beginning. With continued support from our community, we will provide periodic updates to the data and analysis to continue to serve and educate our community. Until then, enjoy the contents of these pages and share the information with your partners. Be proud of what the Dayton Region has done in the past and be inspired by what we will achieve in the future!

Sincerely,

Dr. Vaughn Shannon

President, Dayton Council on World Affairs



THE COMPREHENSIVE GLOBAL REPORT DAYTON REGION



TABLE OF CONTENTS

| ABO | OUT THIS REPORT | 7 |
|-----|--|------|
| | About the data | 7 |
| PEC | OPLE | 9 |
| | Table 1: Dayton Region foreign-born population | .10 |
| | Table 2: Dayton Region naturalized citizens | .10 |
| | Table 3: Foreign-born residents origin by region | .11 |
| | Figure 1: Percentage of foreign-born residents origin by region | .11 |
| | Table 4: Top 10 countries of origin for Dayton Region foreign-born | |
| | residents | .12 |
| | Figure 2: Country of origin, foreign-born residents | .13 |
| | Table 5: Number of people who moved to Dayton Region from abroad between 2013-2017 | .13 |
| | Table 6: Refugee resettlement in the Dayton Region, 2019 | .14 |
| | Table 7: Top languages spoken at home | .15 |
| | Table 8: Non-English primary languages spoken at home | .16 |
| | Table 9: Percentage of people speaking a language other than | |
| | English who speak English "Very Well" | .17 |
| | Table 10: Households with Limited English Proficiency (LEP) | .17 |
| | Table 11: Number of Limited English Proficiency (LEP) households | |
| | per available interpreter or translator, Dayton MSA vs. USA | .18 |
| EDU | JCATION | . 19 |
| | Table 12: Public school districts with the highest percentage of | |
| | Limited English Proficiency (LEP) students | .19 |
| | Table 13: Top world languages studied by K-12 Dayton Region students | .20 |
| | Figure 3: Percentage of top world languages for Dayton Region | |
| | K-12 students | .20 |
| | Table 14: Number of K-12 world language teachers by language | .21 |







| | Table 15: Local school districts with the highest percentage of K-12 | |
|----|--|----|
| | students enrolled in world language courses | 22 |
| | Table 16: Educational attainment by country of birth | 23 |
| | Figure 4: Education level, U.S. born vs. foreign-born | 24 |
| | Table 17: Top 5 world languages taught at institutions of | |
| | higher education | 24 |
| | Table 18: Undergraduate enrollment by gender, Dayton Region | |
| | institutions of higher education | 25 |
| | Table 19: Graduate enrollment by gender, Dayton Region institutions of higher education | 26 |
| | Table 20: Nonresident alien enrollment for FY2017, Dayton Region | |
| | institutions of higher education | 27 |
| | Table 21: First-time undergraduate students who were international | |
| | students | 29 |
| | Table 22: Degrees awarded to international students FY2017, | |
| | State of Ohio | 30 |
| | Figure 5: STEM degree vs. Non-STEM degrees for nonresident aliens | 31 |
| | Institutions of higher education supplemental data | 32 |
| | Table 23: International students and degrees awarded, Dayton Region institutions of higher education | 33 |
| | Table 24: Study abroad data, Dayton Region institutions of | |
| | higher education | 34 |
| | Table 25: Top 10 areas of study for international students, | |
| | University of Dayton, 2016-2017 | 35 |
| | Table 26: Top 10 areas of study for international students, | |
| | Wright State University Dayton campus, 2018-2019 | 36 |
| EC | ONOMY | 37 |
| | Table 27: Local companies with international subsidiaries | 38 |







| Table 28: Countries with subsidiaries of local companies | 39 |
|---|----|
| Table 29: Top 10 internationally owned companies by local | |
| employment | 41 |
| Table 30: Countries with local employees (in rank order) | 42 |
| Table 31: Economic contributions of international students | 43 |
| Table 32: Taxes paid by immigrants and total immigrant spending power, Dayton MSA | |
| Table 33: Top 10 airport destinations for international freight | 44 |
| Table 34: Top 10 countries for international freight | 45 |
| Table 35: Top 5 international destinations, by city and country | 46 |
| Table 36: Top 5 flight destinations by country | 46 |
| Table 37: Number of international flights by city of origin | 47 |
| Table 38: Top 5 international destinations, by number of passengers | 47 |
| Figure 6: Percentage of top 5 international destinations by number | |
| of passengers | 48 |
| Table 39: Top international destinations by city of origin | 49 |
| Table 40: Local companies that provide international freight | |
| forwarding services | 50 |
| Table 41: Dayton MSA trade and international trade | 50 |
| Table 42: Top export countries, State of Ohio | 51 |
| Table 43: Top goods exported, Dayton MSA | 52 |
| Table 44: Top service exports, Dayton MSA | 52 |
| Table 45: Changes in export-supported jobs, 2013 to 2017 | 53 |
| Table 46: Top 10 international trade partners, Dayton MSA | 54 |
| Table 47: Top 10 import countries, State of Ohio | 55 |
| Table 48: Top 10 countries for exports from Dayton, OH port | 56 |
| Table 49: Top 10 countries for imports to Dayton, OH port | 57 |
| Table 50: Certified H1-B visas by county of employer | 58 |



THE COMPREHENSIVE GLOBAL REPORTDAYTON REGION



| Table 51: Top 5 countries of origin, H1-B visas | 58 |
|--|----|
| Table 52: Occupation categories of foreign-born population | 59 |
| COMMUNITY AND CULTURE | 60 |
| Table 53: International sister cities of the Dayton Region | 61 |
| Table 54: International higher education institution partnerships | 63 |
| Table 55: Top religions in the Dayton MSA | 65 |
| Table 56: Most popular Dayton MSA religions by number of observers | 66 |
| Table 57: Dayton Region - international grocery stores and markets | 67 |
| Table 58: Dayton Region - international dining | 68 |
| RESOURCES | 69 |
| Resources for businesses and companies | 69 |
| International Chambers of Commerce | 70 |
| Various resources | 71 |
| English learning programs, classes, and providers | 71 |
| Language service providers | 72 |
| International schools | 73 |
| International programs / baccalaureate (IB) schools | 74 |
| Employment service providers | 74 |
| Refugee and human rights service providers | 74 |
| Legal service providers | 75 |
| Utility service providers | 76 |
| International connections and services | 76 |
| Immigrant community clubs and associations | 77 |
| International religious worship centers | 78 |
| International grocery and dining | 78 |
| International study abroad opportunities | 79 |
| International travel | 80 |
| Global entry | 82 |



THE COMPREHENSIVE GLOBAL REPORT DAYTON REGION



| Foreign trade | 83 |
|--------------------------|----|
| SPONSORS AND PARTNERS | |
| Sponsors | 84 |
| Global Dayton Task Force | 87 |
| Spansor advertisements | 90 |



THE COMPREHENSIVE GLOBAL REPORT DAYTON REGION



ABOUT THIS REPORT

This report summarizes information about the Dayton Region's international connections, including residents who moved from abroad as well as local influences abroad. Over the last few years, the Dayton Region has concentrated efforts on strengthening the area's relationship with international residents and businesses. Part of these efforts included the creation of Welcome Dayton (www.welcomedayton.org), which earned the city of Dayton the status of first Certified Welcoming city in the country on September 13, 2017, by Welcoming America, an American globally recognized organization. Welcome Dayton is a rich resource guide for both locally born Dayton residents and new residents alike.

Note: 1) Welcoming America launched the Certified Welcoming program in April 2017 to establish a formal designation for cities and counties that have taken action on their commitment to be welcoming and have met the high bar set by the Welcoming Standard. 2) Welcoming Standard: Captures the core of what it means to be an inclusive community. Developed in collaboration with local governments, advocates, and diverse experts, and input from the public at large, the Standard provides a comprehensive roadmap for immigrant inclusion. The Welcoming Standard addresses a range of essential policies, programs, and partnerships, from language access to hiring practices. https://www.welcomingamerica.org/blog-article-tag/certified-welcoming. Last accessed 12/3/19

About the Data

The research team used well-known, trusted data sources to gather the data found in the following tables. In some instances the local team from Montgomery County had information that conflicted with or added to the publicly available data sources; in those instances the team made slight modifications to the data based on the new information available. Wherever the data in the summary tables differs from the source listed, the research team included a note.



THE COMPREHENSIVE GLOBAL REPORT DAYTON REGION



About the Data (continued)

All the data tables include information on timeframe and source. Unless otherwise noted, data include a 5-county region around Dayton that incorporates: Darke, Greene, Preble, Miami, and Montgomery counties. Due to the availability of certain data sources most of the data are from 2017 or 2018, though some are older.

In some instances global, international, or world are used in place of foreign (for example, world languages).



THE COMPREHENSIVE GLOBAL REPORT DAYTON REGION



PEOPLE

The U.S. Census, which is the primary data source used in this section, distinguishes between the foreign-born population and other residents. Throughout the summary report and country profiles foreign-born residents are referred to as international residents of the Dayton Region. About 4% of the Dayton Region's residents were born in another country, mainly in Asia. The most common countries of origin are India, China, and Mexico. Although most residents speak English, even if they were born elsewhere, the most common non-English language spoken is Spanish. This section looks closely at international trends of the Dayton Region's residents to set the stage for the remainder of the report.

Interesting facts:

- Nearly 12% of foreign-born residents were born in India
- Thirteen percent of all refugees who settled in Ohio in 2018 settled in the Dayton Region
- Two-thirds of regional residents who speak a non-English language speak English "very well"



THE COMPREHENSIVE GLOBAL REPORT DAYTON REGION



Table 1: Dayton Region Foreign-Born Population

| COUNTY | TOTAL POPULATION | FOREIGN-BORN POPULATION | % FOREIGN-BORN |
|------------|---------------------|----------------------------|----------------|
| DARKE | 51,919 | 496 | 1.0% |
| GREENE | 164,825 | 8,304 | 5.0% |
| MIAMI | 104,081 | 1,938 | 1.9% |
| MONTGOMERY | 531,987 | 24,516 | 4.6% |
| PREBLE | 41,328 | 381 | 0.9% |
| TOTAL | 894,140 | 35,635 | 4.0% |

Source: American Community Survey (ACS) 5-year estimates, 2013-2017, Table DP02

Table 2: Dayton Region Naturalized Citizens

| COUNTY | FOREIGN-BORN POPULATION | NATURALIZED U.S. CITIZENS | % OF FOREIGN- BORN POPULATION THAT IS NATURALIZED CITIZENS |
|------------|----------------------------|------------------------------|--|
| DARKE | 496 | 249 | 50.2% |
| GREENE | 8,304 | 3,957 | 47.7% |
| MIAMI | 1,938 | 1,056 | 54.5% |
| MONTGOMERY | 24,516 | 12,759 | 52.0% |
| PREBLE | 381 | 136 | 35.7% |
| TOTAL | 35,635 | 18,157 | 51.0% |

Source: American Community Survey (ACS) 5-year estimates, 2013-2017, Table DP02



THE COMPREHENSIVE GLOBAL REPORT DAYTON REGION

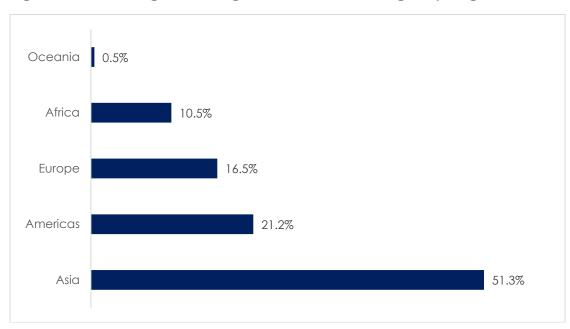


Table 3: Foreign-Born Residents Origin by Region

| REGION OF ORIGIN | NUMBER OF PEOPLE |
|--------------------|------------------|
| EUROPE | 5,880 |
| ASIA | 18,294 |
| AFRICA | 3,743 |
| OCEANIA | 162 |
| AMERICAS | 7,556 |
| TOTAL FOREIGN-BORN | 35,635 |

Source: American Community Survey (ACS) 5-year estimates, 2013-2017, Table B05006

Figure 1: Percentage of Foreign-Born Residents Origin by Region



Source: American Community Survey (ACS) 5-year estimates, 2013-2017, Table B05006



THE COMPREHENSIVE GLOBAL REPORT DAYTON REGION



Table 4: Top 10 Countries of Origin for Dayton Region Foreign-Born Residents

| COUNTRY | TOTAL | % OF FOREIGN-BORN |
|--------------|--------|-------------------|
| INDIA | 4,149 | 11.6% |
| CHINA | 3,398 | 9.5% |
| MEXICO | 2,966 | 8.3% |
| PHILIPPINES | 1,529 | 4.3% |
| GERMANY | 1,487 | 4.2% |
| VIETNAM | 1,366 | 3.8% |
| RUSSIA | 1,130 | 3.2% |
| CANADA | 1,125 | 3.2% |
| SAUDI ARABIA | 1,017 | 2.9% |
| UZBEKISTAN | 956 | 2.7% |
| TOTAL | 35,635 | 100.0% |

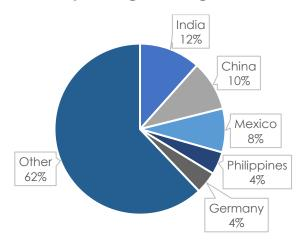
Source: American Community Survey (ACS) 5-year estimates, 2013-2017, Table B05006



THE COMPREHENSIVE GLOBAL REPORT DAYTON REGION



Figure 2: Country of Origin, Foreign-Born Residents



Source: American Community Survey (ACS) 5-year estimates, 2013-2017, Table B05006

Table 5: Number of People Who Moved to Dayton Region from Abroad between 2013-2017

| COUNTY | # MOVED FROM ANOTHER COUNTRY | % OF POPULATION |
|------------|------------------------------|-----------------|
| DARKE | 90 | 0.2% |
| GREENE | 1,179 | 0.7% |
| MIAMI | 356 | 0.3% |
| MONTGOMERY | 2,611 | 0.5% |
| PREBLE | 39 | 0.1% |
| TOTAL | 4,275 | 0.5% |

Source: American Community Survey (ACS) 5-year estimates, 2013-2017, Table B07007



THE COMPREHENSIVE GLOBAL REPORT DAYTON REGION



Table 6: Refugee Resettlement in the Dayton Region, 2019

| COUNTRY OF ORIGIN | SETTLEMENT CITY | COUNT |
|-------------------|--------------------------------------|-------|
| BURUNDI | Dayton | 4 |
| DEM. REP. CONGO | Dayton | 216 |
| DEM. REP. CONGO | Kettering | 9 |
| DEM. REP. CONGO | Moraine | 1 |
| ERITREA | Dayton | 5 |
| IRAQ | Dayton | 1 |
| | Dayton Region total | 236 |
| | | |
| | Ohio Total | 1,287 |
| | Dayton Region, percent of Ohio total | 18.3% |

Source: Dept of State, Bureau of Population, Refugees, and Migration, Office of Admissions - Refugee Processing Center, Refugee Arrivals, Calendar Year 2019

Notes:1) Dem. Rep. Congo – Democratic Republic of the Congo; 2) These data refer only to refugees who resettled in Ohio in 2019.



THE COMPREHENSIVE GLOBAL REPORT DAYTON REGION



Table 7: Top Languages Spoken at Home

| LANGUAGE | NUMBER SPEAKING | PERCENT SPEAKING |
|-----------------------|-----------------|------------------|
| ENGLISH ONLY | 798,815 | 94.9% |
| SPANISH | 13,589 | 1.6% |
| ARABIC | 3,412 | 0.4% |
| CHINESE | 3,241 | 0.4% |
| OTHER ASIAN LANGUAGES | 2,983 | 0.4% |
| GERMAN | 2,474 | 0.3% |
| FRENCH | 2,254 | 0.3% |
| TOTAL | 841,945 | 100% |

Source: American Community Survey (ACS) 5-year estimates, 2011-2015, Table B16001

Note: Data were aggregated for the 5-county region and only include information on people 5 years old and older



THE COMPREHENSIVE GLOBAL REPORT DAYTON REGION



Table 8: Non-English Primary Languages Spoken at Home

| RANKING | LANGUAGE SPOKEN AT HOME | COUNT | PERCENTAGE SPEAKING |
|---------|------------------------------|--------|------------------------|
| 1 | Spanish or Spanish Creole | 13,589 | 1.6% |
| 2 | Arabic | 3,412 | 0.4% |
| 3 | Chinese | 3,241 | 0.4% |
| 4 | Other Asian languages | 2,983 | 0.4% |
| 5 | German | 2,474 | 0.3% |
| 6 | French (incl. Patois, Cajun) | 2,254 | 0.3% |
| 7 | African languages | 1,896 | 0.2% |
| 8 | Vietnamese | 1,598 | 0.2% |
| 9 | Korean | 1,173 | 0.1% |
| 10 | Japanese | 1,160 | 0.1% |

Source: American Community Survey (ACS) 5-year estimates, 2011-2015, Table B16001

Note: More than 35 unique languages other than English are spoken. The exact number is unknown since several language groups are combined (e.g., "other Asian languages")



THE COMPREHENSIVE GLOBAL REPORT DAYTON REGION



Table 9: Percentage of People Speaking a Language Other Than English Who Speak English "Very Well"

| COUNTY | SPEAK ANOTHER LANGUAGE | SPEAK ENGLISH "VERY WELL" | PERCENTAGE SPEAK ENGLISH "VERY WELL" |
|------------|---------------------------|---------------------------|--|
| DARKE | 849 | 629 | 74% |
| GREENE | 9,936 | 6,699 | 67% |
| MIAMI | 2,401 | 1,588 | 66% |
| MONTGOMERY | 29,056 | 17,519 | 60% |
| PREBLE | 762 | 553 | 73% |
| TOTAL | 43,004 | 26,989 | 63% |

Source: American Community Survey (ACS) 5-year estimates, 2013-2017, Table S1601

Table 10: Households with Limited English Proficiency (LEP)

| COUNTY | TOTAL HOUSEHOLDS | LIMITED ENGLISH SPEAKING HOUSEHOLDS | % LIMITED ENGLISH HOUSEHOLDS |
|------------|---------------------|---|------------------------------------|
| DARKE | 20,855 | <50 | 0.0% |
| GREENE | 64,517 | 655 | 1.0% |
| MIAMI | 39,819 | <50 | 0.0% |
| MONTGOMERY | 225,106 | 3,454 | 1.5% |
| PREBLE | 16,174 | <50 | 0.0% |
| TOTAL | 366,471 | 4,135 | 1.1% |

Source: American Community Survey (ACS) 1-year estimate, 2017, Table K201601



THE COMPREHENSIVE GLOBAL REPORT DAYTON REGION



Table 11: Number of Limited English Proficiency (LEP) Households per Available Interpreter or Translator, Dayton MSA vs. USA

| GEOGRAPHY | NUMBER OF LEP HOUSEHOLDS | TOTAL NUMBER HOUSEHOLDS | NUMBER OF INTERPRETERS OR TRANSLATORS | NUMBER OF LEP HOUSEHOLDS PER INTERPRETER OR TRANSLATOR |
|------------|--------------------------------|-------------------------------|--|--|
| DAYTON MSA | 3,558 | 5,305,440 | 150 | 23.7 |
| USA | 5,305,440 | 118,825,921 | 57,140 | 92.8 |

- Dayton MSA has 1 interpreter or translator for every 24 LEP household
- USA only has 1 interpreter or translator for every 93 LEP households

Source: American Community Survey (ACS) 5-year estimates, 2013-2017, Table C16002; Standard Occupational Code Data from U.S. Bureau of Labor Statistics, May 2018 Data

Geography: Dayton Metropolitan Statistical Area (MSA) – includes Greene, Miami and Montgomery Counties

Note: Limited English Proficiency (LEP) refers to someone who is not fluent in English



THE COMPREHENSIVE GLOBAL REPORT DAYTON REGION



EDUCATION

The education section includes data from K-12 public schools as well as higher education institutions data. In some cases, additional data beyond what was available from publicly available sources were included for select schools. This was based on the individual schools' responsiveness to data requests.

Interesting facts:

- Sixty-seven percent of K-12 Dayton Region students who study a world language study Spanish
- Over 1,100 students from institutions of higher education in the Dayton Region studied abroad in the 2017-2018 school year
- Forty-four percent of foreign-born residents have a bachelor's degree or higher, compared to 26% of those born in the U.S.

Table 12: Public School Districts with the Highest Percentage of Limited English Proficiency (LEP) Students

| SCHOOL DISTRICT | NUMBER LEP STUDENTS | % OF STUDENT BODY |
|----------------------|---------------------|-------------------|
| DAYTON CITY | 744 | 5.6% |
| WEST CARROLLTON CITY | 185 | 5.1% |
| BETHEL LOCAL | 62 | 4.7% |
| MAD RIVER LOCAL | 122 | 3.1% |
| HUBER HEIGHTS CITY | 128 | 2.2% |
| OVERALL | 2,066 | 1.8% |

Source: Ohio Department of Education, 2017-2018 school year

Geography: Public school districts in the 5-county Dayton Region



THE COMPREHENSIVE GLOBAL REPORT DAYTON REGION



Table 13: Top World Languages Studied by K-12 Dayton Region Students

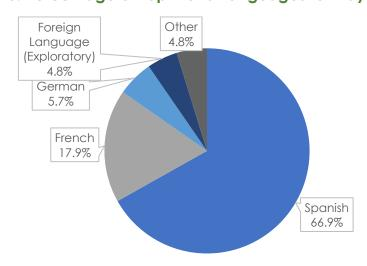
| LANGUAGE | NUMBER ENROLLED |
|--------------------------------|-----------------|
| SPANISH | 14,643 |
| FRENCH | 3,910 |
| GERMAN | 1,245 |
| FOREIGN LANGUAGE (EXPLORATORY) | 1,056 |
| GRAND TOTAL | 21,902 |

Source: Ohio Department of Education, 2017-2018 school year

Geography: Public school districts in the 5-county Dayton Region

Note: Foreign Language Exploratory is a brief introduction to multiple world languages.

Figure 3: Percentage of Top World Languages for Dayton Region K-12 Students



 Spanish is the most popular world language for K-12 students in the Dayton Region.



THE COMPREHENSIVE GLOBAL REPORT DAYTON REGION



Table 14: Number of K-12 World Language Teachers by Language

| LANGUAGE | NUMBER OF TEACHERS |
|--------------------------------|--------------------|
| AMERICAN SIGN LANGUAGE (ASL) | 5 |
| CHINESE | 3 |
| FOREIGN LANGUAGE (EXPLORATORY) | 10 |
| FRENCH | 40 |
| GERMAN | 13 |
| LATIN | 5 |
| SPANISH | 122 |
| GRAND TOTAL | 198 |

Source: Ohio Department of Education, 2017-2018 school year

Geography: Public school districts in the 5-county Dayton Region

Note: Foreign Language Exploratory is a brief introduction to multiple world languages.



THE COMPREHENSIVE GLOBAL REPORT DAYTON REGION



Table 15: Local School Districts with the Highest Percentage of K-12 Students Enrolled in World Language Courses

| DISTRICT NAME | COUNTY | TOTAL ENROLLMENT | STUDENTS ENROLLED IN WORLD LANGUAGE COURSES | PERCENTAGE OF STUDENTS ENROLLED IN WORLD LANGUAGE COURSES |
|---------------------------------------|------------|---------------------|---|---|
| OAKWOOD CITY | Montgomery | 2,100 | 1,556 | 74% |
| CENTERVILLE CITY | Montgomery | 8,189 | 3,204 | 39% |
| BELLBROOK- SUGARCREEK LOCAL | Greene | 2,580 | 778 | 30% |
| BEAVERCREEK CITY | Greene | 7,874 | 2,136 | 27% |
| YELLOW SPRINGS EXEMPTED VILLAGE | Greene | 735 | 173 | 24% |

Source: Ohio Department of Education, 2017-2018 school year

Geography: Public school districts in the 5-county Dayton Region



THE COMPREHENSIVE GLOBAL REPORT DAYTON REGION



Table 16: Educational Attainment by Country of Birth

| EDUCATION LEVEL | BORN IN THE U.S. | BORN IN THE U.S. (%) | FOREIGN Born | FOREIGN BORN (%) | TOTAL |
|-----------------------------------|---------------------|----------------------------|-----------------|------------------------|-------|
| LESS THAN A HIGH SCHOOL DIPLOMA | 54,094 | 9% | 4,430 | 16% | 10% |
| HIGH SCHOOL DIPLOMA | 179,062 | 31% | 5,492 | 19% | 31% |
| BACHELOR'S DEGREE OR HIGHER | 149,541 | 26% | 12,594 | 44% | 27% |
| GRAND TOTAL | 574,961 | - | 28,458 | - | |

Source: American Community Survey (ACS) 5-year estimates, 2013-2017, Table B06009

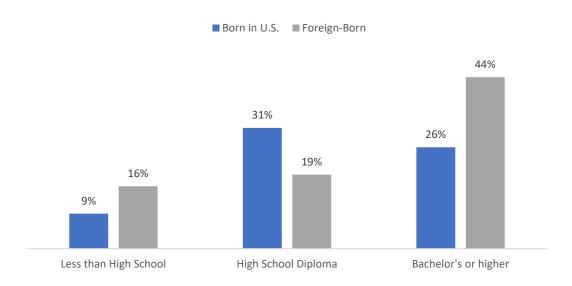
Notes: 1) Data only includes those age 25 and older; 2) Native residents who were born outside the U.S. are not reflected in the "Born in the U.S." count; 3) Grand totals include other educational attainment categories not reflected in this table.



THE COMPREHENSIVE GLOBAL REPORT DAYTON REGION



Figure 4: Education Level, U.S. Born vs. Foreign-Born



Source: American Community Survey (ACS) 5-year estimates, 2013-2017, Table B06009

Notes: 1) Data only includes those age 25 and older; 2) Native residents who were born outside the U.S. are not reflected in the "Born in the U.S." count; 3) Grand totals include other educational attainment categories not reflected in this table

Table 17: Top 5 World Languages Taught at Institutions of Higher Education

| LANGUAGE |
|----------|
| SPANISH |
| FRENCH |
| GERMAN |
| CHINESE |
| ARABIC |

Source: Antioch University – Midwest, Central State University, Edison State Community College, University of Dayton, Sinclair Community College, and Wright State University – Main Campus

Time period: 2017-2018 school year



THE COMPREHENSIVE GLOBAL REPORT DAYTON REGION



Table 18: Undergraduate Enrollment by Gender, Dayton Region Institutions of Higher Education

| HIGHER EDUCATION INSTITUTION | TOTAL UNDERGRAD. ENROLLMENT | NUMBER OF MEN | PERCENT MEN | NUMBER OF WOMEN | PERCENT WOMEN |
|-------------------------------------|-----------------------------------|------------------|----------------|-----------------------|------------------|
| ANTIOCH COLLEGE | 233 | 91 | 39.1% | 142 | 60.9% |
| ANTIOCH UNIVERSITY- MIDWEST | 54 | 12 | 22.2% | 42 | 77.8% |
| CEDARVILLE UNIVERSITY | 3,666 | 1,732 | 47.2% | 1,934 | 52.8% |
| CENTRAL STATE UNIVERSITY | 1,897 | 850 | 44.8% | 1,047 | 55.2% |
| EDISON STATE COMMUNITY COLLEGE | 4,130 | 1,634 | 39.6% | 2,496 | 60.4% |
| KETTERING COLLEGE | 905 | 157 | 17.3% | 748 | 82.7% |
| SINCLAIR COMMUNITY COLLEGE | 30,680 | 13,518 | 44.1% | 17,162 | 55.9% |
| UNIVERSITY OF DAYTON | 8,660 | 4,626 | 53.4% | 4,034 | 46.6% |
| WILBERFORCE UNIVERSITY | 727 | 308 | 42.4% | 419 | 57.6% |
| WRIGHT STATE UNIVERSITY-MAIN CAMPUS | 14,332 | 6,846 | 47.8% | 7,486 | 52.2% |

Source: National Center for Education Statistics (NCES), Integrated Postsecondary Education System Data (IPEDS)

Time period: FY2017

Note: Undergrad. - Undergraduate



THE COMPREHENSIVE GLOBAL REPORT DAYTON REGION



Table 19: Graduate Enrollment by Gender, Dayton Region Institutions of Higher Education

| HIGHER EDUCATION INSTITUTION | TOTAL GRADUATE ENROLLMENT | NUMBER OF MEN | PERCENT MEN | NUMBER OF WOMEN | PERCENT WOMEN |
|-------------------------------------|---------------------------------|------------------|----------------|-----------------------|------------------|
| ANTIOCH COLLEGE | N/A | N/A | N/A | N/A | N/A |
| ANTIOCH UNIVERSITY- MIDWEST | 185 | 39 | 21.1% | 146 | 78.9% |
| CEDARVILLE UNIVERSITY | 417 | 162 | 38.8% | 255 | 61.2% |
| CENTRAL STATE UNIVERSITY | 15 | 8 | 53.3% | 7 | 46.7% |
| EDISON STATE COMMUNITY COLLEGE | N/A | N/A | N/A | N/A | N/A |
| KETTERING COLLEGE | 248 | 51 | 20.6% | 197 | 79.4% |
| SINCLAIR COMMUNITY COLLEGE | N/A | N/A | N/A | N/A | N/A |
| UNIVERSITY OF DAYTON | 3,650 | 1,568 | 43.0% | 2,082 | 57.0% |
| WILBERFORCE UNIVERSITY | 24 | 11 | 45.8% | 13 | 54.2% |
| WRIGHT STATE UNIVERSITY-MAIN CAMPUS | 4,945 | 2,349 | 47.5% | 2,596 | 52.5% |

Source: National Center for Education Statistics (NCES), Integrated Postsecondary Education System Data (IPEDS)

Time period: FY2017



THE COMPREHENSIVE GLOBAL REPORT DAYTON REGION



Table 20: Nonresident Alien Enrollment for FY2017, Dayton Region Institutions of Higher Education

| HIGHER EDUCATION INSTITUTION | NONRESIDENT ALIEN UNDERGRAD. ENROLLMENT | NONRESIDENT ALIEN AS PERCENTAGE OF TOTAL UNDERGRAD. STUDENTS | NONRESIDENT ALIEN GRADUATE ENROLLMENT | NONRESIDENT ALIEN AS PERCENTAGE OF TOTAL GRADUATE STUDENTS |
|------------------------------------|--|---|--|--|
| ANTIOCH COLLEGE | 0 | 0.0% | N/A | N/A |
| ANTIOCH UNIVERSITY- MIDWEST | 0 | 0.0% | 0 | 0.0% |
| CEDARVILLE UNIVERSITY | 54 | 1.5% | 6 | 1.4% |
| CENTRAL STATE UNIVERSITY | 24 | 1.3% | 0 | 0.0% |
| EDISON STATE COMMUNITY COLLEGE | 15 | 0.4% | N/A | N/A |
| KETTERING COLLEGE | 6 | 0.7% | 0 | 0.0% |
| SINCLAIR COMMUNITY COLLEGE | 845 | 2.8% | N/A | N/A |
| UNIVERSITY OF DAYTON | 917 | 10.6% | 706 | 19.3% |



THE COMPREHENSIVE GLOBAL REPORT DAYTON REGION



Table 20: Nonresident Alien Enrollment for FY2017, Dayton Region Institutions of Higher Education (continued).

| HIGHER EDUCATION INSTITUTION | NONRESIDENT ALIEN UNDERGRAD. ENROLLMENT | NONRESIDENT ALIEN AS PERCENTAGE OF TOTAL UNDERGRAD. STUDENTS | NONRESIDENT ALIEN GRADUATE ENROLLMENT | NONRESIDENT ALIEN AS PERCENTAGE OF TOTAL GRADUATE STUDENTS |
|--------------------------------------|--|---|--|--|
| WILBERFORCE UNIVERSITY | 2 | 0.3% | 1 | 4.2% |
| WRIGHT STATE UNIVERSITY- MAIN CAMPUS | 578 | 4.0% | 1,192 | 24.1% |

Source: National Center for Education Statistics (NCES), Integrated Postsecondary Education System Data (IPEDS)

Time period: FY2017

Notes: 1) A Nonresident Alien is someone who does not pass the green card or substantial presence test; most international students are considered Nonresident Aliens for tax purposes (source: IRS); 2) Undergrad. - Undergraduate



THE COMPREHENSIVE GLOBAL REPORT DAYTON REGION



Table 21: First-Time Undergraduate Students who were International Students

| HIGHER EDUCATION INSTITUTION | NUMBER OF FIRST-TIME INT. UNDERGRAD. STUDENTS | PERCENT OF ALL UNDERGRAD. STUDENTS |
|-------------------------------------|--|--|
| ANTIOCH COLLEGE | 0 | 0% |
| ANTIOCH UNIVERSITY-MIDWEST | 0 | 0% |
| CEDARVILLE UNIVERSITY | 11 | 1% |
| CENTRAL STATE UNIVERSITY | 0 | 0% |
| EDISON STATE COMMUNITY COLLEGE | 0 | 0% |
| KETTERING COLLEGE | 0 | 0% |
| SINCLAIR COMMUNITY COLLEGE | 2 | 0% |
| UNIVERSITY OF DAYTON | 54 | 2% |
| WILBERFORCE UNIVERSITY | 0 | 0% |
| WRIGHT STATE UNIVERSITY-MAIN CAMPUS | 20 | 1% |

Source: National Center for Education Statistics (NCES), Integrated Postsecondary Education System Data (IPEDS)

Time period: FY2017

Notes: 1) Wright State University data came directly from the school – all other data came from NCES IPEDs data; 2) Int. – International; 3) Undergrad. – Undergraduate.



THE COMPREHENSIVE GLOBAL REPORT DAYTON REGION



Table 22: Degrees Awarded to International Students FY2017, State of Ohio

| DEGREE TYPE | NUMBER OF BACHELOR'S DEGREES AWARDED TO NONRESIDENT ALIENS | NUMBER OF MASTER'S DEGREES AWARDED TO NONRESIDENT ALIENS | NUMBER OF DOCTORATE DEGREES AWARDED TO NONRESIDENT ALIENS |
|--|---|---|--|
| COMPUTER AND INFORMATION SCIENCES | 47 | 190 | 27 |
| ENGINEERING AND ENGINEERING TECHNOLOGIES | 159 | 657 | 195 |
| BIOLOGICAL AND BIOMEDICAL SCIENCES | 56 | 49 | 104 |
| MATHEMATICS AND STATISTICS | 13 | 111 | 32 |
| PHYSICAL SCIENCES | 16 | 64 | 102 |
| SCIENCE TECHNOLOGIES | 0 | 3 | 2 |
| NON-STEM DEGREES | 725 | 1,692 | 303 |
| TOTAL NUMBER OF DEGREES AWARDED | 1,016 | 2,766 | 765 |

Source: National Center for Education Statistics (NCES), Integrated Postsecondary Education System Data (IPEDS)

Time period: FY2017

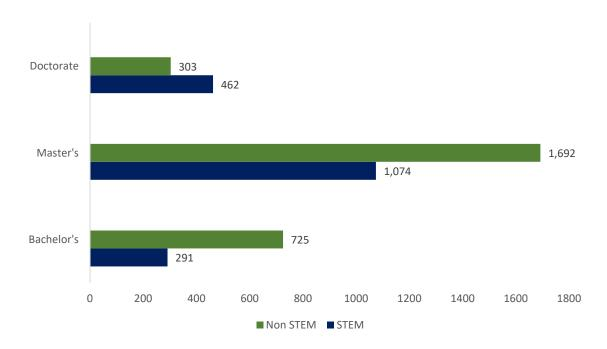
Note: A Nonresident Alien is someone who does not pass the green card or substantial presence test; most international students are considered Nonresident Aliens for tax purposes (source: International Revenue Service)



THE COMPREHENSIVE GLOBAL REPORT DAYTON REGION



Figure 5: STEM Degrees vs. Non-STEM Degrees for Nonresident Aliens



• Nonresident aliens are more likely to receive STEM Doctorate degrees than non-STEM, a trend that is reversed for Bachelor's degrees.

Source: National Center for Education Statistics (NCES), Integrated Postsecondary Education System Data (IPEDS)

Time period: FY2017

Notes: 1) A Nonresident Alien is someone who does not pass the green card or substantial presence test; most international students are considered Nonresident Aliens for tax purposes (source: Internal Revenue Service) 2) **STEM:** Refers to studies in the fields of **S**cience, **T**echnology, **E**ngineering and **M**athematics.



THE COMPREHENSIVE GLOBAL REPORT DAYTON REGION



Institutions of Higher Education Supplemental Data

The following data was gathered via direct outreach to schools and should not be compared to National Center for Education Statistics (NCES), Integrated Postsecondary Education System Data (IPEDS) data earlier in this section. The school years included are different and the definitions also differ (e.g., difference between nonresident alien and international students). This information is intended to supplement the information in the Education Section.



THE COMPREHENSIVE GLOBAL REPORT DAYTON REGION



Table 23: International Students and Degrees Awarded, Dayton Region Institutions of Higher Education

| HIGHER EDUCATION INSTITUTION | INT. UNDERGRAD. STUDENTS | BACHELOR'S DEGREES AWARDED TO INT. STUDENTS | INT. GRADUATE STUDENTS | MASTER'S AND/OR DOCTORAL DEGREES AWARDED TO INT. STUDENTS |
|-------------------------------------|--------------------------------|---|------------------------------|---|
| ANTIOCH UNIVERSITY- MIDWEST | 3 | 1 | 12 | 1 |
| CENTRAL STATE UNIVERSITY | 83 | 0 | 0 | 0 |
| EDISON STATE COMMUNITY COLLEGE | 0 | 0 | 0 | 0 |
| SINCLAIR COMMUNITY COLLEGE | 1,189 | N/A | N/A | N/A |
| UNIVERSITY OF DAYTON | 597 | 188 | 498 | 234 |
| WRIGHT STATE UNIVERSITY-MAIN CAMPUS | 301 | 100 | 461 | 50 |
| TOTAL | 2,173 | 289 | 971 | 285 |

Source: Antioch University – Midwest, Central State University, Edison State Community College, University of Dayton, Sinclair Community College, and Wright State University – Main Campus

Time period: 2017-2018 school year

Notes: 1) Int. – International; 2) Undergrad. - Undergraduate



THE COMPREHENSIVE GLOBAL REPORT DAYTON REGION



Table 24: Study Abroad Data, Dayton Region Institutions of Higher Education

| HIGHER EDUCATION INSTITUTION | STUDY ABROAD STUDENTS | TOP STUDY ABROAD LOCATION |
|-------------------------------------|-----------------------------|---------------------------------|
| ANTIOCH UNIVERSITY-MIDWEST | 10 | Cuba |
| CENTRAL STATE UNIVERSITY | 46 | Costa Rica |
| EDISON STATE COMMUNITY COLLEGE | N/A | N/A |
| SINCLAIR COMMUNITY COLLEGE | 51 | Scotland |
| UNIVERSITY OF DAYTON | 654 | Italy |
| WRIGHT STATE UNIVERSITY-MAIN CAMPUS | 376 | France |
| OVERALL | 1,137 | Italy |

Source: Antioch University – Midwest, Central State University, Edison State Community College, University of Dayton, Sinclair Community College, and Wright State University – Main Campus

Time period: 2017-2018 school year



THE COMPREHENSIVE GLOBAL REPORT DAYTON REGION



Table 25: Top 10 Areas of Study for International Students, University of Dayton, 2016-2017

AREA OF STUDY NUMBER OF INTERNATIONAL STUDENTS IN AREA OF STUDY MECHANICAL ENGINEERING 162 **ELECTRICAL ENGINEERING** 152 **COMPUTER SCIENCE** 124 CHEMICAL ENGINEERING 68 **FINANCE** 67 54 **CIVIL ENGINEERING PHILOSOPHY** 36 **ELECTRO-OPTICS** 32 **INDUSTRIAL ENGINEERING TECH** 31 **ENGINEERING MANAGEMENT** 30

Source: University of Dayton direct outreach, 2016-2017 school year

Education 35



THE COMPREHENSIVE GLOBAL REPORT DAYTON REGION



Table 26: Top 10 Areas of Study for International Students, Wright State University Dayton Campus, 2018-2019

| AREA OF STUDY | NUMBER OF INTERNATIONAL STUDENTS IN AREA OF STUDY |
|--|---|
| COMPUTER SCIENCE | 126 |
| ELECTRICAL ENGINEERING | 118 |
| BUSINESS | 73 |
| MECHANICAL ENGINEERING | 66 |
| PHARMACOLOGY + TOXICOLOGY | 57 |
| COMPUTER SCIENCE + ENGINEERING | 42 |
| INDUSTRIAL AND HUMAN FACTORS ENGINEERING | 40 |
| SUPPLY CHAIN MANAGEMENT | 26 |
| COMPUTER ENGINEERING | 24 |
| BIOMEDICAL ENGINEERING | 24 |

Source: Wright State University Dayton Campus direct outreach, 2018-2019 school year

Education 36



THE COMPREHENSIVE GLOBAL REPORT DAYTON REGION



ECONOMY

The Dayton Region has a significant international influence in its economy. There are many internationally-based companies that employ people in Dayton and surrounding cities, and there are also many Dayton-based companies with an international presence. Immigrants in the Dayton Region contributed more than \$340 million in taxes in 2018 and international students had an economic contribution of nearly \$250 million.

Interesting facts:

- Over 18,000 Dayton Region residents work for companies based in other countries
- Germany is the most common destination for international freight from the region
- China is the Dayton Region's top international trade partner



THE COMPREHENSIVE GLOBAL REPORT DAYTON REGION



Table 27: Local Companies with International Subsidiaries

| PARENT COMPANY NAME | NUMBER OF INT. SUBSIDIARIES | CITY | COUNTY |
|---|-----------------------------------|----------------|------------|
| ESKO-GRAPHICS, INC. | 14 | Dayton | Montgomery |
| YSI, INC. | 9 | Yellow Springs | Greene |
| DAYTON LAMINA CORPORATION | 8 | Dayton | Montgomery |
| MIDMARK CORPORATION | 6 | Dayton | Montgomery |
| THE REYNOLDS & REYNOLDS CO. | 6 | Kettering | Greene |
| CHEMINEER, INC. | 5 | Dayton | Montgomery |
| PIAB GROUP | 3 | Xenia | Greene |
| APS MATERIALS, INC. | 2 | Dayton | Montgomery |
| GLOBE MOTORS, INC. | 2 | Dayton | Montgomery |
| THINKPATH ENGINEERING SERVICE, LLC. (TES) | 1 | Miamisburg | Montgomery |

Source: UniWorld Online, 2018. Used location of Parent Company.

Notes: 1) Some companies were excluded if the team could confirm they were international companies or the business had moved since 2018. In addition, we were able to confirm that Henny Penny is another local company with foreign subsidiaries; that information was included in the China Country Profile but did not appear on the UniWorld Data; 2) PIAB Group was previously SAS Automation. As of January 1st 2019 fully integrated into Piab Group, https://www.sas-automation.com/en; 3) Int. - International



THE COMPREHENSIVE GLOBAL REPORT DAYTON REGION



Table 28: Countries with Subsidiaries of Local Companies

COUNTRY **NUMBER OF INTERNATIONAL SUBSIDIARIES UNITED KINGDOM** 7 7 CHINA CANADA 5 **GERMANY** 5 **FRANCE** 4 **INDIA** 3 3 **JAPAN MEXICO** 3 **AUSTRALIA** 2 **PORTUGAL** 2 **SINGAPORE** 2 **BAHRAIN** 1 **BELGIUM** 1 **BRAZIL CZECH REPUBLIC DENMARK IRELAND** 1 **ITALY** 1 **REPUBLIC OF KOREA** 1 **NETHERLANDS** 1 **NORWAY** 1 **SPAIN**



THE COMPREHENSIVE GLOBAL REPORT DAYTON REGION



Table 28: Countries with Subsidiaries of Local Companies (continued).

| COUNTRY | NUMBER OF INTERNATIONAL SUBSIDIARIES |
|----------------------|--------------------------------------|
| TAIWAN | 1 |
| UNITED ARAB EMIRATES | 1 |

Source: UniWorld Online, 2018. Used location of Parent Company.

Note: Some companies were excluded if the team could confirm they were international companies or the business had moved since 2018. In addition, we were able to confirm that Henny Penny is another local company with foreign subsidiaries; that information was included in the China Country Profile but did not appear on the UniWorld Data.



THE COMPREHENSIVE GLOBAL REPORT DAYTON REGION



Table 29: Top 10 Internationally Owned Companies by Local Employment

| COMPANY | COUNTRY | NUMBER OF EMPLOYEES |
|---------------------------------------|---------|---------------------|
| LEXISNEXIS GROUP | UK | 3,000 |
| FUYAO GLASS AMERICA, INC. | China | 2,000 |
| MAHLE BEHR DAYTON, LLC | Germany | 1,200 |
| F&P AMERICA MFG., INC. | Japan | 980 |
| NEATON AUTO PARTS MANUFACTURING, INC. | Japan | 925 |
| BARRETT INDUSTRIES | France | 900 |
| GREENVILLE TECHNOLOGY, INC. | Japan | 865 |
| GREEN TOKAI CO., LTD. | Japan | 770 |
| AMERICAN HONDA MOTOR CO., INC | Japan | 655 |
| TELEPERFORMANCE USA | France | 500 |

Source: Ohio Development Services Agency (ODSA) Research Office. International Corporate Investment in Ohio Operations, August 2018. Narrowed down to 5-county Dayton Region.

Notes: 1) Some businesses were excluded from this list because they appeared in UniWorld data as local companies or were known to have left the region since the ODSA report was released in August 2018; 2) The Japan country profile references over 6,000 employees in the region from Japanese companies, which is updated data from summer 2019; 3) Since comparable data were not available for all companies and countries, the above 2018 data were included in the full report.



THE COMPREHENSIVE GLOBAL REPORT DAYTON REGION



Table 30: Countries with Local Employees (in rank order)

| COUNTRY | NUMBER OF LOCAL EMPLOYEES |
|----------------|---------------------------|
| JAPAN | 5,488 |
| UNITED KINGDOM | 3,615 |
| CHINA | 2,930 |
| FRANCE | 2,331 |
| GERMANY | 2,128 |
| CANADA | 363 |
| SWITZERLAND | 306 |
| ITALY | 277 |
| AUSTRALIA | 257 |
| LUXEMBOURG | 250 |
| IRELAND | 190 |
| NEW ZEALAND | 180 |
| NETHERLANDS | 40 |
| BELGIUM | 38 |
| SOUTH KOREA | 30 |
| SWEDEN | 21 |
| INDIA | 7 |
| TOTAL | 18,451 |

Source: Ohio Development Services Agency (ODSA) Research Office. International Corporate Investment in Ohio Operations, August 2018. Narrowed down to 5-county Dayton Region.

Notes: 1) Some businesses were excluded from this list because they appeared in UniWorld data as local companies or were known to have left the region since the ODSA report was released in August 2018; 2) The Japan country profile references over 6,000 employees in the region from Japanese companies; 3) This is updated data from summer 2019. Since comparable data were not available for all companies and countries, the above 2018 data were included in the full report.



THE COMPREHENSIVE GLOBAL REPORT DAYTON REGION



Table 31: Economic Contributions of International Students

| TYPE OF CONTRIBUTION | DISTRICT 8 | DISTRICT 10 | TOTAL |
|---|--------------|---------------|---------------|
| ECONOMIC CONTRIBUTION OF INTERNATIONAL STUDENTS | \$92,700,000 | \$154,000,000 | \$246,700,000 |
| JOBS SUPPORTED BY INTERNATIONAL STUDENTS | 1,992 | 1,241 | 3,233 |

Source: NAFSA: Association of International Educators, 2017-2018 school year

Geography: By Congressional District and is larger than the 5-county target region

Note: This is different from the number of students listed in Tables 18-23, which reflect only institutions of higher education located in the 5-county Dayton Region; the congressional districts include additional counties and this data point cannot be disaggregated to match the 5-county geography.

Table 32: Taxes Paid by Immigrants and Total Immigrant Spending Power, Dayton MSA

| TYPE OF SPENDING | AMOUNT |
|--|-----------------|
| STATE AND LOCAL TAXES | \$103.2 million |
| FEDERAL TAXES | \$241.2 million |
| TOTAL TAXES PAID | \$344.3 million |
| | |
| TOTAL SPENDING POWER (INCOME MINUS TAXES PAID) | \$1.2 billion |

Source: New American Economy 2018 data, retrieved August 2019

Geography: Dayton Metropolitan Statistical Area (MSA)



THE COMPREHENSIVE GLOBAL REPORT DAYTON REGION



Table 33: Top 10 Airport Destinations for International Freight

| RANKING | AIRPORT CODE | TONS OF FREIGHT | CITY | COUNTRY |
|---------|-----------------|--------------------|--------------------|-------------------|
| 1 | LEJ | 95,088 | Leipzig | Germany |
| 2 | BRU | 45,290 | Brussels | Belgium |
| 3 | HKG | 43,914 | Hong Kong | China |
| 4 | NGO | 33,693 | Tokoname City | Japan |
| 5 | BAH | 31,528 | Muharraq | Bahrain |
| 6 | ICN | 31,328 | Incheon | South Korea |
| 7 | LUX | 30,225 | Luxembourg City | Luxembourg |
| 8 | EMA | 28,691 | East Midlands | United Kingdom |
| 9 | GDL | 23,051 | Guadalajara | Mexico |
| 10 | YMX | 22,863 | Montreal | Canada |

Source: U.S. Department of Transportation public data portal for 2018

Note: Data includes international freight by plane from John Glenn Columbus International Airport (CMH), Cincinnati/Northern Kentucky International Airport (CVG), Dayton International Airport (DAY), Indianapolis International Airport (IND), Rickenbacker International Airport (LCK).



THE COMPREHENSIVE GLOBAL REPORT DAYTON REGION



Table 34: Top 10 Countries for International Freight

| RANKING | COUNTRY | TONS OF FREIGHT |
|---------|----------------|-----------------|
| 1 | Germany | 97,329 |
| 2 | Canada | 74,925 |
| 3 | Japan | 70,672 |
| 4 | United Kingdom | 49,750 |
| 5 | Belgium | 47,858 |
| 6 | Mexico | 44,883 |
| 7 | China | 44,007 |
| 8 | Bahrain | 31,528 |
| 9 | South Korea | 31,328 |
| 10 | Luxembourg | 30,225 |
| | Grand Total | 556,281 |

Source: U.S. Department of Transportation public data portal for 2018

Note: Data includes international freight by plane from CMH, CVG, DAY, IND, LCK.



THE COMPREHENSIVE GLOBAL REPORT DAYTON REGION



Table 35: Top 5 International Destinations, by City and Country

| CITY | COUNTRY |
|-------------|---------|
| TORONTO | Canada |
| PARIS | France |
| MEXICO CITY | Mexico |
| GUADALAJARA | Mexico |
| CANCUN | Mexico |

Source: U.S. Department of Transportation public data portal for 2018

Note: Data includes international scheduled flights from CMH, CVG, DAY, IND, LCK. Also, it includes only scheduled flights, not charter flights, and includes both freight and passenger flights.

Table 36: Top 5 Flight Destinations by Country

| COUNTRY |
|---------|
| CANADA |
| MEXICO |
| FRANCE |
| ENGLAND |
| GERMANY |

Source: U.S. Department of Transportation public data portal for 2018

Note: Data includes international scheduled flights from CMH, CVG, DAY, IND, LCK. Also, it includes only scheduled flights, not charter flights, and includes both freight and passenger flights. All destinations for each country were aggregated; for example, the highest number of flights went to Toronto in Canada but several other Canadian cities were popular destinations as well, resulting in Canada maintaining the first rank in the list.



THE COMPREHENSIVE GLOBAL REPORT DAYTON REGION



Table 37: Number of International Flights by City of Origin

| CITY OF ORIGIN | NUMBER OF INTERNATIONAL FLIGHTS |
|------------------------------|---------------------------------|
| COLUMBUS | 3,095 |
| CINCINNATI/NORTHERN KENTUCKY | 6,023 |
| INDIANAPOLIS | 4,126 |

Source: U.S. Department of Transportation public data portal for 2018

Note: Data includes international scheduled flights from CMH, CVG, DAY, IND, LCK. Also, it includes only scheduled flights, not charter flights, and includes both freight and passenger flights. DAY did not report enough scheduled international flights in 2018 to determine trends, however, they had services to most international gateway cities like Atlanta, Chicago and Newark.

Table 38: Top 5 International Destinations, by Number of Passengers

| CITY | COUNTRY | NUMBER OF PASSENGERS |
|--------------------|--------------------|----------------------|
| TORONTO | Canada | 235,184 |
| PARIS | France | 162,952 |
| CANCUN | Mexico | 81,480 |
| KEFLAVIK | Iceland | 38,671 |
| PUNTA CANA | Dominican Republic | 30,729 |
| GRAND TOTAL | ' | 557,896 |

Source: U.S. Department of Transportation public data portal for 2018

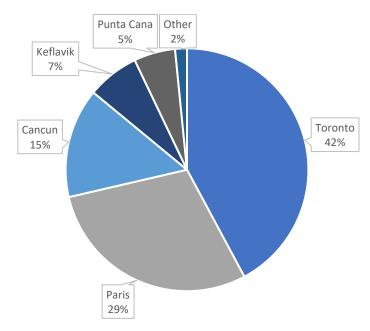
Note: Data includes international scheduled flights from CMH, CVG, DAY, IND, LCK. Also, it includes only scheduled flights, not charter flights, and includes both freight and passenger flights.



THE COMPREHENSIVE GLOBAL REPORT DAYTON REGION



Figure 6: Percentage of Top 5 International Destinations by Number of Passengers



• Over 40% of all international passengers flew to Toronto.

Source: U.S. Department of Transportation public data portal for 2018

Note: Data includes international scheduled flights from CMH, CVG, DAY, IND, LCK. Also, it includes only scheduled flights, not charter flights, and includes both freight and passenger flights.



THE COMPREHENSIVE GLOBAL REPORT DAYTON REGION



Table 39: Top International Destinations by City of Origin

| CITY OF ORIGIN | TOP 5 INTERNATIONAL DESTINATIONS |
|------------------------|--|
| COLUMBUS (CMH AND LCK) | Toronto, Canada Luxembourg Hong Kong, China Cancun, Mexico Svolvaer, Norway |
| CINCINNATI/NKY (CVG) | Toronto, Canada Paris, France Mexico City, Mexico Guadalajara, Mexico Leipzig, Germany |
| INDIANAPOLIS (IND) | Toronto, Canada Paris, France Montreal, Canada Stauning, Denmark Luxembourg |

Source: U.S. Department of Transportation public data portal for 2018

Note: Data includes international scheduled flights from CMH, CVG, DAY, IND, LCK. Also, it includes only scheduled flights, not charter flights, and includes both freight and passenger flights. DAY did not report enough scheduled international flights in 2018 to determine trends, however, they had services to most international gateway cities like Atlanta, Chicago and Newark.



THE COMPREHENSIVE GLOBAL REPORT DAYTON REGION



Table 40: Local Companies that Provide International Freight Forwarding Services

| COMPANY NAME | CITY | STATE | COUNTY |
|---|--------|-------|------------|
| MIAMI VALLEY WORLDWIDE, INC. | Dayton | ОН | Montgomery |
| FEDEX TRADE NETWORKS TRANSPORT & BROKERAGE | Dayton | ОН | Montgomery |
| NISSIN INTERNATIONAL TRANSPORT U.S.A., INC. | Troy | ОН | Miami |

Source: National Customs Brokers and Forwarders Association of America, Inc.

Time period: Data retrieved July 2019.

Table 41: Dayton MSA Trade and International Trade

| TRADE FOR THE DAYTON METRO AREA | AMOUNT OR PERCENTAGE |
|---------------------------------|----------------------|
| TOTAL TRADE | \$72.2 billion |
| TOTAL INTERNATIONAL TRADE SHARE | 10.7% |
| TOTAL INTERNATIONAL TRADE (\$) | \$7.7 billion |

Source: Brookings Institute Metro Freight 2015

Geography: Dayton Metropolitan Statistical Area (MSA)



THE COMPREHENSIVE GLOBAL REPORT DAYTON REGION



Table 42: Top Export Countries, State of Ohio

| COUNTRY | EXPORT AMOUNT |
|----------------|------------------|
| CANADA | \$18,958,531,578 |
| MEXICO | \$6,490,134,703 |
| CHINA | \$4,452,489,909 |
| UNITED KINGDOM | \$2,104,703,651 |
| BRAZIL | \$1,422,892,155 |
| JAPAN | \$1,405,534,785 |
| GERMANY | \$1,338,237,413 |
| FRANCE | \$1,235,546,302 |
| SOUTH KOREA | \$1,086,744,324 |
| NETHERLANDS | \$697,544,313 |

Source: Ohio Trade Statistics, 2017

Geography: State of Ohio



THE COMPREHENSIVE GLOBAL REPORT DAYTON REGION



Table 43: Top Goods Exported, Dayton MSA

| GOOD CATEGORY | AMOUNT |
|---------------------------------|-----------------|
| AIRCRAFT PRODUCTS & PARTS | \$880,451,800 |
| INDUSTRIAL MACHINERY | \$239,578,000 |
| MISC. GENERAL PURPOSE MACHINERY | \$167,870,300 |
| MOTOR VEHICLE PARTS | \$124,708,100 |
| BASIC CHEMICALS | \$108,169,100 |
| GRAND TOTAL | \$3,113,668,821 |

Source: Brookings Export Monitor 2018 (2017 data)

Geography: Dayton Metropolitan Statistical Area (MSA)

Table 44: Top Service Exports, Dayton MSA

| SERVICE CATEGORY | AMOUNT |
|----------------------------------|-----------------|
| CREDIT ISSUANCE & LENDING | \$271,901,300 |
| EDUCATIONAL SERVICES | \$161,182,300 |
| R & D SERVICES | \$132,943,200 |
| FREIGHT & PORT SERVICES | \$99,063,640 |
| INFORMATION TECHNOLOGY ROYALTIES | \$87,951,440 |
| GRAND TOTAL | \$1,561,363,953 |

Source: Brookings Export Monitor 2018 (2017 data)

Geography: Dayton Metropolitan Statistical Area (MSA)



THE COMPREHENSIVE GLOBAL REPORT DAYTON REGION



Table 45: Changes in Export-Supported Jobs, 2013 to 2017

| TYPE OF EXPORT OR JOB | 2017 | 2013 | CHANGE |
|----------------------------------|-----------------|-----------------|--------|
| REAL EXPORTS | \$4,700,000,000 | \$3,800,000,000 | +23.7% |
| DIRECT EXPORT- SUPPORTED JOBS | 15,310 | 13,110 | +16.8% |
| TOTAL EXPORT- SUPPORTED JOBS | 30,450 | 27,620 | +10.2% |

Source: Brookings Institute Export Scan, Dayton MSA, 2013 and 2017

Geography: Dayton Metropolitan Statistical Area (MSA)



THE COMPREHENSIVE GLOBAL REPORT DAYTON REGION



Table 46: Top 10 International Trade Partners, Dayton MSA

| COUNTRY | TRADE VALUE IN BILLIONS OF DOLLARS |
|----------------------|------------------------------------|
| CHINA | \$1.4 |
| CANADA | \$1.3 |
| MEXICO | \$0.8 |
| JAPAN | \$0.5 |
| GERMANY | \$0.3 |
| OTHER SOUTHEAST ASIA | \$0.3 |
| UNITED KINGDOM | \$0.2 |
| BRAZIL | \$0.2 |
| OTHER WESTERN ASIA | \$0.2 |
| KOREA | \$0.2 |

Source: Metro Freight Dayton, OH Profile, Brookings Institute, 2016

Geography: Dayton Metropolitan Statistical Area (MSA)



THE COMPREHENSIVE GLOBAL REPORT DAYTON REGION



Table 47: Top 10 Import Countries, State of Ohio

| COUNTRY | IMPORT AMOUNT |
|-------------|------------------|
| CHINA | \$12,976,068,930 |
| CANADA | \$12,184,370,159 |
| MEXICO | \$8,254,759,805 |
| GERMANY | \$4,681,729,106 |
| JAPAN | \$4,446,876,878 |
| IRELAND | \$3,565,392,939 |
| VIETNAM | \$1,974,771,904 |
| FRANCE | \$1,678,903,951 |
| INDIA | \$1,412,240,676 |
| ITALY | \$1,317,807,167 |
| GRAND TOTAL | \$67,596,718,482 |

Source: Ohio Trade Statistics Export/Import Data 2017



THE COMPREHENSIVE GLOBAL REPORT DAYTON REGION



Table 48: Top 10 Countries for Exports from Dayton, OH Port

| COUNTRY | PERCENTAGE OF TOTAL |
|----------------|---------------------|
| CANADA | 53% |
| SOUTH KOREA | 24% |
| SINGAPORE | 9.7% |
| TAIWAN | 5.3% |
| IRELAND | 2.5% |
| VIETNAM | 1.2% |
| JAPAN | 0.7% |
| MEXICO | 0.7% |
| CHINA | 0.6% |
| UNITED KINGDOM | 0.6% |

Source: Port of Dayton, OH Export/Import Data 2018



THE COMPREHENSIVE GLOBAL REPORT DAYTON REGION



Table 49: Top 10 Countries for Imports to Dayton, OH Port

| COUNTRY | PERCENTAGE OF TOTAL |
|-------------|---------------------|
| CHINA | 43.4% |
| GERMANY | 22.6% |
| CANADA | 7.3% |
| SWITZERLAND | 5.1% |
| AUSTRIA | 5.0% |
| INDIA | 4.8% |
| FRANCE | 2.5% |
| MEXICO | 2.5% |
| TURKEY | 1.7% |
| FINLAND | 1.3% |

Source: Port of Dayton, OH Export/Import Data 2018



THE COMPREHENSIVE GLOBAL REPORT DAYTON REGION



Table 50: Certified H1-B Visas by County of Employer

| COUNTY | NUMBER OF CERTIFIED H1-B APPLICATIONS |
|------------|--|
| DARKE | 2 |
| GREENE | 42 |
| MIAMI | 51 |
| MONTGOMERY | 1,689 |
| PREBLE | 11 |
| TOTAL | 1,795 |

Source: United States Department of Labor, Foreign Labor Certification Data

Time period: FY 2018 Data

Table 51: Top 5 Countries of Origin, H1-B Visas

| COUNTRY OF ORIGIN | COUNT |
|-------------------|-------|
| INDIA | 41 |
| CHINA | 11 |
| NIGERIA | 5 |
| MEXICO | 4 |
| TURKEY | 4 |
| GRAND TOTAL | 94 |

Source: United States Department of Labor, Foreign Labor Certification Data

Time period: FY 2018 Data

Note: Workers with H1-B visas come from 27 different countries



THE COMPREHENSIVE GLOBAL REPORT DAYTON REGION



Table 52: Occupation Categories of Foreign-Born Population

| OCCUPATION CATEGORY | PERCENTAGE OF TOTAL |
|--|---------------------|
| MANAGEMENT, BUSINESS, SCIENCE, AND ARTS OCCUPATIONS | 46.4% |
| SERVICE OCCUPATIONS | 22.1% |
| SALES AND OFFICE OCCUPATIONS | 13.0% |
| NATURAL RESOURCES, CONSTRUCTION, AND MAINTENANCE OCCUPATIONS | 4.9% |
| PRODUCTION, TRANSPORTATION, AND MATERIAL MOVING OCCUPATIONS | 13.6% |

Source: American Community Survey (ACS) 5-year estimates, 2013-2017, Table S0501



THE COMPREHENSIVE GLOBAL REPORT DAYTON REGION



COMMUNITY AND CULTURE

In addition to people, education and economy, the Dayton Region builds its international relationships through agreements with multiple sister cities throughout the world. It also boasts its international diversity through the numerous religions, international grocery stores and markets, and restaurants in the region.

Interesting facts:

- Institutions of Higher Education in the region have partnerships with over
 70 Institutions of Higher Education in other countries
- Catholicism is the most popular religion in the Dayton Region (based on the number of people who consider themselves Catholic)
- There are over 30 international grocery stores and markets, and over 180 international restaurants in the Dayton Region



THE COMPREHENSIVE GLOBAL REPORT DAYTON REGION



Table 53: International Sister Cities of the Dayton Region

| OHIO JURISDICTION | COUNTY | SISTER STATE, REGION, OR CITY | COUNTRY |
|----------------------|------------|--|---------------------------|
| CENTERVILLE | Montgomery | Waterloo, Ontario | Canada |
| CENTERVILLE | Montgomery | Bad Zwischenahn, Lower Saxony | Germany |
| DAYTON | Montgomery | Sarajevo, Sarajevo Canton | Bosnia and Herzegovina |
| DAYTON | Montgomery | Augsburg, Bavaria | Germany |
| DAYTON | Montgomery | Holon, Tel-Aviv District | Israel |
| DAYTON | Montgomery | Ōiso, Kanagawa | Japan |
| DAYTON | Montgomery | Monrovia, Montserrado County | Liberia |
| DAYTON | Montgomery | Rushmoor, Hampshire | UK |
| EATON | Preble | Rödental bei Coburg | Germany |
| ENGLEWOOD | Montgomery | Billerbeck, North Rhine- Westphalia | Germany |
| HUBER HEIGHTS | Montgomery | Rheinsberg, Brandenburg | Germany |
| HUBER HEIGHTS | Montgomery | Dover, Kent | UK |
| KETTERING | Montgomery | Steyr, Upper Austria | Austria |
| KETTERING | Montgomery | Kettering, Northamptonshire | UK |
| MIAMISBURG | Montgomery | Owen Sound, Ontario | Canada |
| OAKWOOD | Montgomery | Outremont, Quebec | Canada |
| OAKWOOD | Montgomery | Le Vésinet, Île-de-France | France |
| TROY | Miami | Takahashi, Okayama | Japan |



THE COMPREHENSIVE GLOBAL REPORT DAYTON REGION



Table 53: International Sister Cities of the Dayton Region (continued).

| OHIO JURISDICTION | COUNTY | SISTER STATE, REGION, OR CITY | COUNTRY |
|----------------------|------------|-------------------------------|-----------|
| VANDALIA | Montgomery | Lichtenfels | Germany |
| VANDALIA | Montgomery | Prestwick, South Ayrshire | UK |
| YELLOW SPRINGS | Greene | El Jícaro, Nueva Segovia | Nicaragua |

Source: Information gathered via internet searches of the 5-county Dayton Region. Information verified via local contacts.



THE COMPREHENSIVE GLOBAL REPORT DAYTON REGION



Table 54: International Higher Education Institution Partnerships

| COUNTRY | NUMBER OF PARTNER INSTITUTIONS |
|--------------------|--------------------------------|
| CHINA | 28 |
| INDIA | 11 |
| LEBANON | 4 |
| BOSNIA-HERZEGOVINA | 2 |
| ENGLAND | 2 |
| FRANCE | 2 |
| JAPAN | 2 |
| MEXICO | 2 |
| TAIWAN | 2 |
| TURKEY | 2 |
| ARGENTINA | 1 |
| AUSTRALIA | 1 |
| CAMEROON | 1 |
| CHILE | 1 |
| COLOMBIA | 1 |
| GREECE | 1 |
| ISRAEL | 1 |
| ITALY | 1 |
| JORDAN | 1 |
| KUWAIT | 1 |
| LUXEMBOURG | 1 |
| MALAWI | 1 |
| MALAYSIA | 1 |
| RUSSIA | 1 |



THE COMPREHENSIVE GLOBAL REPORT DAYTON REGION



Table 54: International Higher Education Institution Partnerships (continued).

| COUNTRY | NUMBER OF PARTNER INSTITUTIONS |
|----------------------|--------------------------------|
| SCOTLAND | 1 |
| SOUTH KOREA | 1 |
| SWEDEN | 1 |
| THAILAND | 1 |
| TOGO | 1 |
| UNITED ARAB EMIRATES | 1 |
| GRAND TOTAL | 77 |

Source: Individual outreach to schools in 5-county region; three schools responded with partnerships (University of Dayton, Sinclair Community College, and Wright State University);

Geography: Schools noted above.



THE COMPREHENSIVE GLOBAL REPORT DAYTON REGION



Table 55: Top Religions in the Dayton MSA

| RANK | RELIGIOUS DENOMINATION/GROUP |
|------|--------------------------------------|
| 1 | Baptist |
| 2 | Methodist |
| 3 | Holiness |
| 4 | Pentecostal |
| 5 | Presbyterian-Reformed |
| 6 | Lutheran |
| 7 | European Free-Church |
| 8 | Catholicism |
| 9 | Adventist |
| 10 | Latter-Day Saints |
| 11 | Episcopalianism/Anglicanism |
| 12 | Christian Science |
| 13 | Judaism |
| 14 | Eastern Liturgical (Orthodox) |
| 15 | Independent Fundamentalist (Baptist) |
| 16 | Liberal |
| 17 | Spiritualist |

• Total number of religious groups in the Dayton MSA: 896

Source: The Association of Religious Archives, 2010 Survey Data

Geography: Dayton Metropolitan Statistical Area (MSA)

Note: This reflects number of congregations which does not necessarily translate to number of observers, which is reflected in Table 56, page 66. Some religious groups tend to have smaller congregations which accounts for the differences.



THE COMPREHENSIVE GLOBAL REPORT DAYTON REGION



Table 56: Most Popular Dayton MSA Religions by Number of Observers

| RANK | RELIGION FAMILY | NUMBER OF OBSERVERS |
|------|--------------------------------------|---------------------|
| 1 | Catholicism | 103,833 |
| 2 | Baptist | 77,570 |
| 3 | Methodist/Pietist | 36,066 |
| 4 | Holiness | 21,399 |
| 5 | Lutheran | 16,145 |
| 6 | Presbyterian-Reformed | 16,133 |
| 7 | Pentecostal | 11,911 |
| 8 | Latter-day Saints | 6,635 |
| 9 | European Free-Church | 4,858 |
| 10 | Adventist | 4,319 |
| 11 | Eastern Liturgical (Orthodox) | 4,205 |
| 12 | Episcopalianism/Anglicanism | 2,966 |
| 13 | Judaism | 2,695 |
| 14 | Liberal | 342 |
| 15 | Christian Science | Unknown |
| 15 | Independent Fundamentalist (Baptist) | Unknown |
| 15 | Spiritualist | Unknown |
| | Other/Not Specified | 46,272 |
| | Total, with religious affiliation | 320,560 |

Source: The Association of Religious Archives, 2010 Survey Data

Geography: Dayton Metropolitan Statistical Area (MSA)



THE COMPREHENSIVE GLOBAL REPORT DAYTON REGION



Table 57: Dayton Region - International Grocery Stores and Markets

| TYPE | NUMBER OF GROCERY STORES/MARKETS |
|------------------------------|----------------------------------|
| GENERAL INTERNATIONAL | 2 |
| AFRICAN AND CARIBBEAN | 5 |
| ASIAN AND PACIFIC ISLANDER | 8 |
| EUROPEAN | 5 |
| INDIAN | 4 |
| LATIN AND SOUTH AMERICAN | 8 |
| MEDITERRANEAN/MIDDLE EASTERN | 2 |
| TOTAL | 34 |

Source: Welcome Dayton Multicultural Shopping and Dining Guide, Retrieved 7/20/2019



THE COMPREHENSIVE GLOBAL REPORT DAYTON REGION



Table 58: Dayton Region - International Dining

| ТҮРЕ | NUMBER OF RESTAURANTS |
|------------------------------|-----------------------|
| AFRICAN AND CARIBBEAN | 6 |
| CHINESE/JAPANESE/KOREAN | 49 |
| EUROPEAN | 15 |
| FILIPINO | 2 |
| INDIAN AND PAKISTANI | 12 |
| LATIN AND SOUTH AMERICAN | 62 |
| MEDITERRANEAN/MIDDLE EASTERN | 19 |
| THAI | 13 |
| VIETNAMESE | 7 |
| TOTAL | 185 |

Source: Welcome Dayton Multicultural Shopping and Dining Guide, Retrieved 7/20/2019



THE COMPREHENSIVE GLOBAL REPORT DAYTON REGION



RESOURCES

The resources on the following pages come from various Montgomery County and Dayton Region resources, including Welcome Dayton. The Welcome Dayton resources in general are updated regularly, therefore this list may not match precisely with the most up-to-date information. For the most current information, please visit www.welcomedayton.org.

Resources for Businesses and Companies

Dayton Development Coalition

Address: 1401 South Main Street, Suite 200, Dayton, OH 45409

Phone: (937) 222-4422

Website: https://daytonregion.com/

Dayton-Montgomery County Port Authority

The Dayton Port

Address: 8 North Main Street, Dayton, Ohio 45402

Phone: (937) 226-0457 Ext 120

Website: http://www.daytonport.com/about.html

Miller Valentine Group

Address: 409 East Monument Avenue, Suite 200, Dayton, OH 45402

Phone: (937) 293-0900 Website: https://mvg.com/

Montgomery County Business Services: Community and Economic Development Division

Address: 451 West Third Street, 10th Floor, Dayton OH 45422

Phone: (937) 225-4351

Website: http://www.selectmcohio.com/

Ohio Small Business Development Center (SBDC) - At the Entrepreneurs Center

Address: 714 East Monument Avenue, Dayton, OH 45420

Phone: (937) 281-0118

Website: https://tecdayton.com/ohio-sbdc/

Resources 69



THE COMPREHENSIVE GLOBAL REPORT DAYTON REGION



Resources for Businesses and Companies (continued).

Southern Ohio Council on Higher Education (SOCHE)

Address: 3155 Research Boulevard Suite 204, Dayton, OH 45420

Phone: (937) 258-8890

Website: https://www.soche.org/

U.S. Department of Commerce - U.S. Commercial Service Dayton

Address: 3640 Colonel Glenn Highway, Dayton, OH 45435

(Wright State University: Raj Soin College of Business)

Phone: (937) 775-4836 Website: www.export.gov

U.S. Small Business Administration

Address: Dayton Region Columbus District Office U.S.

200 West Second Street, Suite 400, Dayton, OH 45402

Phone: (614) 633-6372

Email: alexander.kohls@sba.aov

International Chambers of Commerce
Dayton Hispanic Chamber of Commerce

Website: http://daytonhispanicchamber.com/

European American Chamber of Commerce

Website: http://www.europe-cincinnati.com/

Federation of Israeli Chambers of Commerce

The Dayton Area Chamber of Commerce has a Memorandum of Understanding with the Federation of Israeli Chambers of Commerce

Website: https://www.chamber.org.il/en/

Midwest USA Chinese Chamber of Commerce

Website: http://www.china-midwest.com/

Resources 70



THE COMPREHENSIVE GLOBAL REPORT DAYTON REGION



Various Resources

English Learning Programs, Classes, and Providers Aspire Ohio English for Speakers of Other Languages Classes

Phone: 833-8Aspire (833-827-7473)

Aspire locations:

Clark State Community College (Clark County)

Upper Valley Career Center (Miami County)

Miami Valley Career Technology Center (Montgomery County)

Website: https://www.ohiohighered.org/students/new-americans

Cross Over Community Development

Address: P.O. Box 531, Dayton, OH 45401

Email: info@crossovercd.org
Website: https://crossovercd.org/

Sinclair Community College: Office of International Education

Address: 444 West Third Street, Building 10, Room 303, Dayton, OH 45402

Phone: (937) 512-3060

English as a Second Language (ESL) website:

https://www.sinclair.edu/services/enrollment/international/english-

as-a-second-language-esl/esl/

Intensive English as a Second Language (ESL) program website:

https://www.sinclair.edu/services/enrollment/international/english-

as-a-second-language-esl/english-now-intensive-esl/

University of Dayton: Center for International Programs

Intensive English Program

Address: Rike Center, Room 110, 300 College Park, Dayton, OH 45469

Phone: (937) 229-1510

Website: www.udayton.edu/international/iep/



THE COMPREHENSIVE GLOBAL REPORT DAYTON REGION



English Learning Programs, Classes, and Providers (continued).

University of Dayton: Center for International Programs (continued).

English Language Institute

Address: Rike Center, Room 214, 300 College Park, Dayton, OH 45469

Phone: (937) 229-2740

Website: https://udayton.edu/international/connect/udel/index.php

Welcome Dayton: Project Read-English to Speakers of Other Languages Classes

City of Dayton Human Relations Council

Address: 371 West Second Street, Suite 100, Dayton, OH 45402

Phone: (937) 333-1413

Website: http://www.welcomedayton.org/resources/esol-classes/

Wright State University: University Center for International Education

Address: E190 Student Union, 3640 Colonel Glenn Highway

Dayton, OH 45435

Phone: (937) 775-5745

LEAP Intensive English Program website:

https://liberal-arts.wright.edu/learning-english-for-academic-and-

professional-purposes

Language Service Providers

Miami Valley Interpreters, LLC

Address: 2390 South Dixie Drive, Dayton, OH 45409

Phone: (937) 222-8200

Website: https://www.mviglobal.com

Vocalink, Inc.

Address: 405 West First Street, Dayton, OH 45402

Phone: (937) 223-1415 or (877) 492-7754

Website: https://vocalinkglobal.com



THE COMPREHENSIVE GLOBAL REPORT DAYTON REGION



International Schools

Dayton Chinese Language School

Address: 600 Patterson Road, Dayton, OH 45419

Email: info@daytonchinese.org

Website: http://www.cal.org/heritage/profiles/programs/Dayton_Chinese.ht

<u>ml</u>

Dayton International School

Address: 5700 Far Hills Avenue, Dayton, OH 45429

Phone: (937) 433-1120

Website: http://www.daytonis.org/

Greater Dayton Chinese School

Email: <u>greaterdaytonchineseschool@gmail.com</u>
Website: <u>https://greaterdaytonchineseschool.org/</u>

Maya Tech Learning Centers, Inc.

Address: P.O. Box 139, Bellbrook, OH 45305

Phone: (937) 654-0669

Website: http://www.mayatechlc.org/index.html

Western Ohio Japanese Language School

Address: 2801 North Stringtown Road, Troy, OH 45373

Phone: (937) 332-1939

Website: http://wohipschool.com/

Note: These schools vary in the level of services they offer. For more information reach out to the individual schools or learn more at www.welcomedayton.org.



THE COMPREHENSIVE GLOBAL REPORT DAYTON REGION



International Programs / Baccalaureate (IB) Schools Carroll High School: International Student Program

Address: 4524 Linden Avenue, Dayton, OH 45432

Phone: (937) 253-8188

Website: http://www.carrollhs.org/s/1253/index.aspx?sid=1253

<u>&gid=1&pgid=1646</u>

Kettering Fairmont High School: International Baccalaureate School

Address: 3301 Shroyer Road, Kettering, OH 45429

Phone: (937) 499-1400

Website: https://www.ketteringschools.org/school NewsArticle.aspx?artID=11

47&schoolID=1#sthash. wy6TVxjH.n7IMgKS5.dpbs

Employment Service Providers

JustInTime Staffing

Address: 2800 Concorde Drive, Vandalia, Ohio 45377

Phone: (937) 999-7274 Website: http://jits.jobs/

Kelly Services

Various locations

See website: https://www.kellyservices.us/us/

Montgomery County Business Services: Workforce Development Division

Address: 1111 South Edwin C. Moses Boulevard, Dayton OH 45422

Phone: (937) 225-5627

Website: http://www.selectmcohio.com/

Refugee and Human Rights Service Providers

Catholic Social Services of the Miami Valley: Refugee Resettlement

Address: 922 West Riverview Avenue, Dayton, OH 45402

Phone: (937) 223-7217 or (800) 300-2937

Website: https://cssmv.org



THE COMPREHENSIVE GLOBAL REPORT DAYTON REGION



Refugee and Human Rights Service Providers (continued).

University of Dayton: Human Rights Center

Address: Keller Hall, Room 455, 300 College Park, Dayton, OH 45469

Phone: (937) 229-3294

Website: https://udayton.edu/artssciences/ctr/hrc/index.php

Legal Service Providers

Advocates for Basic Legal Equality, Inc.

Address: 130 West Second Street, Suite 700 East, Dayton, OH 45402

Phone: (937) 228-8104 or (800) 837-0814

Website: www.ablelaw.org

Legal Aid of Western Ohio, Inc.

Address: 130 West Second Street, Suite 700 West, Dayton, OH 45402

Phone: (937) 228-8088 or (877) 894-4599

Website: www.lawolaw.org

Thompson Hine LLP

Discovery Place

Address: 10050 Innovation Drive, Suite 400, Dayton, Ohio 45342

Phone: (937) 443-6600

Website: https://www.thompsonhine.com/

For immigration or international legal service providers, please visit the following websites:

- https://www.justia.com/
- https://www.lawfirm4immigrants.com/locations/ohio/
- http://www.welcomedayton.org/resources/attorneys-and-agencies/



THE COMPREHENSIVE GLOBAL REPORT DAYTON REGION



Utility Service Providers

AES Corporation (AES): Dayton Power and Light (DP&L)

Address: 1900 Dryden Road, Moraine, Dayton, OH 45439

Phone: (937) 331-3900

Website: https://www.dpandl.com/

Vectren Energy Delivery of Ohio

Address: 6500 Clyo Road, Centerville, OH 45459

Phone: (937) 312-2560

Website: https://www.vectren.com/

International Connections and Services

BusinessFirst! For a Greater Dayton Region: Relocation Program
Address: 451 West Third Street, 10th Floor, Dayton, Ohio 45422

Phone: (937) 225-4351

Website: https://www.businessfirstrelocation.com

Connect Centerville Initiative

The Connect Centerville initiative aims to link current Centerville residents with immigrant families in the community. The goal is to increase engagement between these groups in an effort to promote community and help recently arrived families adjust to their new home.

Website: https://www.centerville.k12.oh.us/learning/ell/connect-centerville

Cross Over Community Development

Address: P.O. Box 531, Dayton, OH 45401

Email: info@crossovercd.org
Website: https://crossovercd.org/

U.S. Citizens and Immigration Welcome Services Tools and Resources

Website: https://www.uscis.gov/tools/settling-us/welcome-united-states



THE COMPREHENSIVE GLOBAL REPORT DAYTON REGION



International Connections and Services (continued).

Welcome Dayton

City of Dayton Human Relations Council

Address: 371 West Second Street, Suite 100, Dayton, OH 45402

Phone: (937) 333-1413

See website for a current list of organizations that help or work with international individuals: http://www.welcomedayton.org/resources/community-resources/

Immigrant Community Clubs and Associations

- o African Christian Community Center
- American Czechoslovakian Club
- Annunciation Greek Orthodox Church
- ASE African Center
- o Asian American Council of Dayton
- o Burundian Cultural and Education Association
- o College Hill Community Church
- o Dayton African Refugee Justice Program
- Dayton Arab American Forum
- Dayton Gurudwara
- Dayton Hispanic Chamber of Commerce
- o Dayton Liederkranz-Turner German Club
- Dayton Rotary International
- Eintracht Singing Society
- India Club of Greater Dayton
- o Islamic Society of Greater Dayton
- Jewish Federation of Greater Dayton
- LULAC (League of United Latin American Citizens) of Dayton
- Magyar Club of Dayton
- Niagara Foundation
- Philippine American Society of Greater Dayton
- o Puerto Rican and Caribbean Organization
- Sikh Society of Dayton
- South Slavic Club of Dayton
- St. Andrew's Society of Greater Dayton Scottish Heritage



THE COMPREHENSIVE GLOBAL REPORT DAYTON REGION



Immigrant Community Clubs and Associations (continued).

- Sudanese Community of Greater Dayton
- The Miami Valley Council for Native Americans
- Turkish American Society of Ohio
- United Irish of Dayton
- Vietnamese Association of Greater Dayton

Website: http://www.welcomedayton.org/about/immigrant-

communities/immigrant-community-associations-and-contacts/

International Religious Worship Centers

- African Christian Community Center
- o Annunciation Greek Orthodox Church
- o College Hill Community Church
- Dayton Korean United Methodist Church
- o Hindu Temple of Dayton
- Hispanic Catholic Ministry
- o Immanuel Korean Church
- Korean Baptist Church
- Korean Catholic
- o Korean Presbyterian
- Korean Sacred Heart
- Redeemed Christian Church of God Dominion Center
- St. Adalbert Church Catholic Polish Church
- St. Ignatius of Antioch Maronite Catholic Church Lebanese Heritage
- Temple Israel Dayton
- o Vietnamese Catholic Community of Greater Dayton

Website: http://www.welcomedayton.org/about/immigrant-

communities/immigrant-community-associations-and-contacts/

International Grocery and Dining

For a list of international grocery stores and restaurants visit Welcome Dayton website at: http://www.welcomedayton.org/multicultural-shopping-dining/



THE COMPREHENSIVE GLOBAL REPORT DAYTON REGION



International Study Abroad Opportunities

Sinclair Community College: Office of International Education

Study Abroad

Address: 444 West Third Street, Building 10, Room 303, Dayton, Ohio 45402

Phone: (937) 512-3060

Website: https://www.sinclair.edu/services/enrollment/international/study-

abroad/

University of Dayton: Center for International Programs

Office of Education Abroad and Partnerships

Address: Alumni Hall, Room 211, 300 College Park, Dayton, OH 45469

Phone: (937) 229-3728

Website: http://www.udayton.edu/international/ed_abroad_partners

_exchanges/index.php

Wright State University: University Center for International Education

Study Abroad Program

Address: E190 Student Union, 3640 Colonel Glenn Highway

Dayton, OH 43435

Phone: (937) 775-5745

Website: http://studyabroad.wright.edu/



THE COMPREHENSIVE GLOBAL REPORT DAYTON REGION



International Travel

General International Travel Information

Website: https://travel.state.gov/content/travel/en/international-travel.html

United States (U.S.) Passport

The following local facilities can assist you with obtaining a U.S. passport:

| FACILITY NAME | STREET ADDRESS | CITY | STATE | ZIP CODE | PUBLIC PHONE |
|---|--------------------------------|------------------|-------|-------------|----------------|
| CENTERVILLE LIBRARY | 111 WEST SPRING VALLEY ROAD | CENTERVILLE | ОН | 45458 | (937) 433-8091 |
| DAYTON MAIN POST OFFICE WINDOW | 1111 EAST FIFTH STREET | DAYTON | ОН | 45401 | (937) 227-1122 |
| EATON POST OFFICE | 111 WEST MAIN STREET | EATON | ОН | 45320 | (937) 456-3310 |
| ENGLEWOOD POST OFFICE | 116 WEST NATIONAL ROAD | ENGLEWOOD | ОН | 45322 | (937) 836-6085 |
| FAIRBORN POST OFFICE | 67 WEST HEBBLE AVENUE | FAIRBORN | ОН | 45324 | (937) 878-4647 |
| MIAMISBURG POST OFFICE | 240 SOUTH HEINCKE ROAD | MIAMISBURG | ОН | 45342 | (937) 866-4551 |
| MONTGOMERY COUNTY CLERK - CENTERVILLE AUTO TITLE | 108 WEST SPRING VALLEY ROAD | CENTERVILLE | OH | 45458 | (937) 225-4480 |
| MONTGOMERY COUNTY CLERK OF COURTS – CLAYTON | 8391 NORTH MAIN STREET | CLAYTON | OH | 45415 | (937) 225-4480 |
| MONTGOMERY COUNTY CLERK OF COURTS - DOWNTOWN | 451 WEST THIRD STREET | DAYTON | OH | 45422 | (937) 225-4480 |
| MONTGOMERY COUNTY CLERK OF COURTS - HUBER HEIGHTS | 6108 CHAMBERSBURG ROAD | HUBER HEIGHTS | ОН | 45424 | (937) 225-4480 |



THE COMPREHENSIVE GLOBAL REPORT DAYTON REGION



International Travel (continued).

U.S. Passport local facilities (continued).

| FACILITY NAME | STREET ADDRESS | CITY | STATE | ZIP CODE | PUBLIC PHONE |
|---|-------------------------------|-------------|-------|-------------|----------------|
| MONTGOMERY COUNTY CLERK OF COURTS – MORAINE | 5552 NORTH SPRINGBORO PIKE | MORAINE | OH | 45449 | (937) 225-4480 |
| NORTHRIDGE POST OFFICE | 5150 PAYNE AVENUE | DAYTON | ОН | 45414 | (937) 274-5695 |
| TIPP CITY POST OFFICE | 520 NORTH HYATT STREET | TIPP CITY | ОН | 45371 | (937) 667-3012 |
| TROY POST OFFICE | 305 SOUTH MARKET STREET | TROY | ОН | 45373 | (937) 339-2697 |
| WASHINGTON TOWNSHIP POST OFFICE | 7525 PARAGON ROAD | DAYTON | ОН | 45459 | (937) 291-0991 |
| WOODBOURNE LIBRARY | 6060 FAR HILLS AVENUE | CENTERVILLE | ОН | 45459 | (937) 435-3700 |
| WRIGHT BROTHERS STATION POST OFFICE | 1 OAKWOOD AVENUE | DAYTON | ОН | 45409 | (937) 294-2705 |
| WRIGHT STATE UNIVERSITY | 3640 COLONEL GLENN HWY | DAYTON | ОН | 45435 | (937) 775-3593 |

Website: https://travel.state.gov/content/travel/en/passports.html

Visa Information

Website: https://travel.state.gov/content/travel/en/us-visas.html



THE COMPREHENSIVE GLOBAL REPORT DAYTON REGION



Global Entry

Dayton International Airport

The Dayton International Airport has the "International" designation due to having a U.S. Customs and Border Protection (CBP) facility on site, which allows right of entry and enables passengers to travel between countries. The U.S. Customs facility is able to clear corporate, private, military and international cargo aircrafts arriving directly from international departure points. This Office is a modernized general aviation facility, a port office, and a global entry enrollment center under one roof at the Dayton port of entry. U.S. Customs and Border Protection has a complex mission at ports of entry with broad law enforcement authorities tied to screening all foreign visitors, returning American citizens and imported cargo that enters the U.S. at more than 300 land, air and sea ports. Individuals seeking entry into the United States are inspected at Ports of Entry (POEs) by CBP officers who determine their admissibility.

Other countries participating in Global Entry¹:

Argentina Colombia
Germany India
Mexico Panama
Singapore South Korea
Switzerland Taiwan

United Kingdom

Dayton, Ohio Enrollment Center

Port Office Building

Address: 3800 Wright Drive, Vandalia, Ohio 45377

Phone: (937) 890-7633

Website: https://www.cbp.gov/travel/trusted-traveler-programs/global-

entry/enrollment-centers/ohio

¹ Current as of 8/14/2019. Source: https://www.cbp.gov/travel/trusted-traveler-programs/global-entry/eligibility



THE COMPREHENSIVE GLOBAL REPORT DAYTON REGION



Foreign Trade

The Greater Dayton Foreign Trade Zone, Inc.

Address: 3600 Terminal Drive, Suite 300, Vandalia, OH 45377

Phone: (937) 454-8217

Website: http://ftz100.flydayton.com/



THE COMPREHENSIVE GLOBAL REPORT DAYTON REGION



SPONSORS AND PARTNERS

Sponsors

BusinessFirst! For a Greater Dayton Region

Montgomery County Administration Building: Economic Development

Address: 451 West Third Street, 10th Floor, Dayton, Ohio 45422

Phone: (937) 225-4351

Website: http://www.businessfirstdaytonregion.com/

Dayton Development Coalition

Address: 1401 South Main Street, Suite 200, Dayton, OH 45409

Phone: (937) 222-4422

Website: https://daytonregion.com/

The Greater Dayton Foreign Trade Zone, Inc.

Address: 3600 Terminal Drive, Suite 300, Vandalia, OH 45377

Phone: (937) 454-8217

Website: http://ftz100.flydayton.com/

Montgomery County, Ohio

Address: 451 West Third Street, Dayton OH 45422

Website: https://www.mcohio.org/

Montgomery County Business Services: Community and Economic Development Division

Address: 451 West Third Street, 10th Floor, Dayton OH 45422

Phone: (937) 225-4351

Website: http://www.selectmcohio.com/



THE COMPREHENSIVE GLOBAL REPORT DAYTON REGION



Sponsors (continued).

Sinclair Community College - Dayton, Ohio

Address: 444 West Third Street, Dayton, Ohio 45402

Phone: (937) 512-3000

Website: https://www.sinclair.edu/

Sinclair Community College: Office of International Education

Address: 444 West Third Street, Building 10, Room 303

Dayton, Ohio 45402

Phone: (937) 512-3060

Website: https://www.sinclair.edu/services/enrollment/international/

University of Dayton – Dayton, Ohio

Address: 300 College Park, Dayton, Ohio 45469

Phone: (937) 229-1000

Website: https://udayton.edu

Center for International Programs

Address: Rike Center, 300 College Park, Dayton, Ohio 45469

Phone: (937) 229-3514

Website: https://udayton.edu/international/

• Human Rights Center

Address: Keller Hall, Room 455, 300 College Park, Dayton, Ohio 45469

Phone: (937) 229-3294

Website: https://udayton.edu/artssciences/ctr/hrc/index.php



THE COMPREHENSIVE GLOBAL REPORT DAYTON REGION



Sponsors (continued).

Wright State University – Dayton, Ohio

Address: 3640 Colonel Glenn Highway, Dayton, OH 45435

Phone: (937) 775-1000

Website: https://www.wright.edu/

• Wright State University: University Center for International Education

Address: E190 Student Union, 3640 Colonel Glenn Highway

Dayton, OH 45435

Phone: (937) 775-5745

Website: https://www.wright.edu/international-education

AES Corporation (AES): Dayton Power and Light (DP&L)

Address: 1900 Dryden Road, Moraine, Ohio 45439

Phone: (937) 331-3900

Website: https://www.dpandl.com/

Dayton-Montgomery County Port Authority

The Dayton Port

Address: 8 North Main Street, Dayton, Ohio 45402

Phone: (937) 226-0457 Ext 120

Website: http://www.daytonport.com/about.html

Miller Valentine Group

Address: 409 East Monument Avenue, Suite 200, Dayton, OH 45402

Phone: (937) 293-0900 Website: https://mvg.com/

Thompson Hine LLP

Discovery Place

Address: 10050 Innovation Drive, Suite 400, Dayton, Ohio 45342

Phone: (937) 443-6600

Website: https://www.thompsonhine.com/



THE COMPREHENSIVE GLOBAL REPORT DAYTON REGION



Sponsors (continued).

Welcome Dayton

City of Dayton Human Relations Council

Address: 371 West Second Street, Suite 100, Dayton, Ohio 45402

Phone: (937) 333-1413

Website: http://www.welcomedayton.org

Global Dayton Task Force

BusinessFirst! For a Greater Dayton Region

Address: 451 West Third Street, 10th Floor, Dayton, Ohio 45422

Phone: (937) 225-4351

Website: http://www.businessfirstdaytonregion.com/

Dayton Area Chamber of Commerce

Address: 8 North Main Street, Suite 100, Dayton, OH 45402

Phone: (937) 226-1444

Website: https://daytonchamber.org/

Dayton Development Coalition

Address: 1401 South Main Street, Suite 200, Dayton, OH 45409

Phone: (937) 222-4422

Website: https://daytonregion.com/

Montgomery County, Ohio Business Services: Community and Economic Development Division

Address: 451 West Third Street, 10th Floor, Dayton, Ohio 45422

Phone: (937) 225-4630

Website: http://www.selectmcohio.com/

Ohio Small Business Development Center (SBDC) - At the Entrepreneurs Center

Address: 714 East Monument Avenue, Dayton, OH 45420

Phone: (937) 281-0118

Website: https://tecdayton.com/ohio-sbdc/



THE COMPREHENSIVE GLOBAL REPORT DAYTON REGION



Global Dayton Task Force (continued).

Rick Carne Consulting, LLC

C/o Montgomery County, Ohio Business Services: Community and Economic Development Division

Address: 451 West Third Street, 10th Floor, Dayton OH 45422

Phone: (937) 512-3060

Email: rickcarne@woh.rr.com

Sinclair Community College: Office of International Education

Address: 444 West Third Street, Building 10, Room 303, Dayton, Ohio 45402

Phone: (937) 512-3060

Website: https://www.sinclair.edu/services/enrollment/international/

Southern Ohio Council on Higher Education (SOCHE)

Address: 3155 Research Boulevard, Suite 204, Dayton, OH 45420

Phone: (937) 258-8890

Website: https://www.soche.org/

The Greater Dayton Foreign Trade Zone, Inc.

Address: 3600 Terminal Drive, Suite 300, Vandalia, OH 45377

Phone: (937) 454-8216

Website: http://ftz100.flydayton.com/

University of Dayton: Center for International Programs

Address: Rike Center, 300 College Park, Dayton, Ohio 45469

Phone: (937) 229-3514

Website: https://udayton.edu/international/

U.S. Department of Commerce - U.S. Commercial Service Dayton

U.S. Department of Commerce

Address: 3640 Colonel Glenn Highway, Dayton, OH 45435

(Wright State University: Raj Soin College of Business)

Phone: (937) 775-4836 Website: www.export.gov



THE COMPREHENSIVE GLOBAL REPORT DAYTON REGION



Global Dayton Task Force (continued).

Welcome Dayton

City of Dayton Human Relations Council

Address: 371 West Second Street, Suite 100, Dayton, OH 45402

Phone: (937) 333-1413

Website: http://www.welcomedayton.org

Wright State University: University Center for International Education

Address: E190 Student Union, 3640 Colonel Glenn Highway

Dayton, OH 45435

Phone: (937) 775-5745

Website: https://www.wright.edu/international-education



BUSINESSFIRST!

for a greater dayton region

The Dayton Region is an international community. We serve business owners from all around the world, and help all of our diverse businesses succeed in the Dayton Region.

BusinessFirstDaytonRegion.com




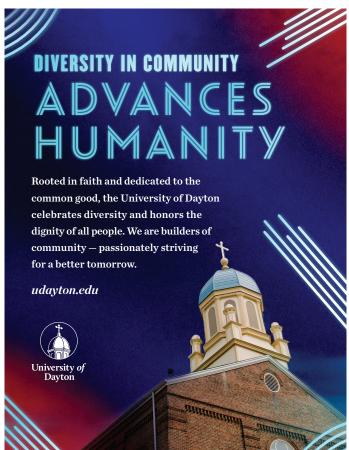
Sponsor Advertisements (continued).





Sponsor Advertisements (continued).







THANK YOU!





























PROJECT TEAM





Zwickl Consulting, LLC

columbusworldaffairs.org

ibelagency.com

Marc Rostan & Becky Zwickl Co-Research Leads



The Dayton Council on World Affairs is a proud member of the World Affairs Councils of America, the largest national non-partisan network of nearly 100 councils in over 40 states that is dedicated to educating and engaging Americans on the critical global issues of our times.



Dayton Council on World Affairs P.O. Box 9190, WBB | Dayton, Ohio 45409

dcowa.com

The Dayton Council on World Affairs is a non-profit, non-partisan organization that has served the Dayton Region for over 70 years by educating and engaging our local community with global programs.

Copyright © 2020 Montgomery County. All Rights Reserved. For permission to reproduce and data sources, please contact Montgomery County Business Services: Community and Economic Development Office at 937-225-4351. Information for the Dayton Region includes data from five counties: Darke, Greene, Miami, Montgomery and Preble.